OXFORD IN STRUMENTS ANDOR

Optistat

Automated & Compact Optical Cryostats for Spectroscopy

Key Features

- ✓ Excellent temperature control
- ✓ Fully automated
- Fast cooldown times
- User exchangeable window options
- Wide temperature ranges
- ✓ Most economic running costs
- ✓ Solid, powder & liquid samples

Key Applications

- ✓ FTIR spectroscopy
- THz spectroscopy
- ✓ UV/visible reflectivity & absorption
- ✓ Photo/Electroluminescence

OXFOR

- ✓ Raman scattering
- Electrical transport measurements
- ✓ Ultrafast spectroscopy



Introducing our Optical Cryostat Range

Our easy to use, compact and efficient Optistat cryostats offer a wide range of options to suit most spectroscopy applications. They provide a wide temperature range (from 2.2 K up to 500 K) while providing excellent optical access. The Optistat model of choice will depend on the base temperature, cooling technology and sample environment required for your experiments.

The Optistat System

Full system integration and control

All systems are fully configured to provide optimum cryogenic performance. Sample holders are included for both reflection and transmission experiments. Where applicable, cuvette holders are available for powdered and liquid samples.

An extensive range of interchangeable windows are available for spectroscopy from near ultraviolet to extreme infrared, providing flexibility and adaptability for current and future applications.

Intelligent cryogenic environmental controller

The MercuryiTC intelligent temperature controller combines multiple instruments into one, allowing for accurate temperature control at the heat exchanger and automated gas flow control. Plug and play expansion cards for additional sensor and heater channels, proportional integral derivative (PID) loops, stepper motor control and communication cards allow for full customisation. All functions can be accessed through the touch screen front panel, remotely or integrated into your own software scripts.





	Optistat Model						
	D	N	c	CF ⁺		Dry [‡]	
	DN-X	DN-V	CF-X	CF-V	TLEX	BLV	
Temperature range	77.2 – 500 K	77.2 – 500 K	2.2 – 500 K*	2.3 – 500 K*	< 4 – 300 K**	< 3 – 300 K**	
Cooling technology	Nitrogen only	Nitrogen only	Helium or Nitrogen	Helium or Nitrogen	Cryofree®	Cryofree®	
Sample environment	Static exchange gas	Vacuum	Static exchange gas	Vacuum	Static exchange gas	Vacuum	
Temperature stability (period)	±0.1 K (10 min)						
Maximum sample space		20 mm Ø		30 mm x 58 mm	20 mm Ø	40 mm x 50 mm	
Sample holder dims	19 mm x 30 mm	20 mm x 50 mm	19 mm x 30 mm	20 mm x 50 mm	119 mm x 30 mm	20 mm x 50 mm	
Cooldown time from room temperature	20 n	nins	10 r	nins	6 hrs	<2.5 hrs (200), <3 hrs (12P)	
Vibration	n/a <0.1 μm*** <10 μm RMS						
Customer wiring	10 DC		24 DC	20 DC (200), 12 DC (12P)			

* Base temperature with rotary pump option ** Base temperature with blanked window ports

*** Typical, in conjunction with local vibration mitigation practices


Introduction | Applications | Specifications & Orders | Sample Holders | Controller | Windows

⁺Lowest temperature achieved with window blanks fitted. Final base temperature will vary with number of windows and materials fitted.

Application Focus

Infrared/FTIR/THz Spectroscopy

Infrared and Terahertz spectroscopy, widely used for polymer research, inorganic chemistry, pharma or drug related research, as well as solid state and semiconductor physics, can be studied with the use of CaF₂, ZnSe or TPX windows fitted to the Optistat range of cryostats. Since the Optistat windows are userchangeable, this allows for a great level of versatility across a wide range of transmission wavelengths.



Raman Spectroscopy

The Optistat range allows for Raman analysis of a wide range of materials including gases, liquids, and solids. Highly complex materials such as biological organisms and human tissue can also be analysed by Raman spectroscopy using the sample-in-exchange gas models and range of sample holders.


Photoluminescence

Photoluminescence (PL) is commonly used for investigating semiconductors that can be studied at room temperature. At low temperatures, spectral lines are sharper and more intense, revealing more structure. The wide range of temperatures offered by the Optistat range allow for the detection of excitations normally masked by the high thermal phonon background at room temperature.



Ultraviolet-Visible Spectroscopy

Ultraviolet-visible spectroscopy or UV/VIS refers to absorption spectroscopy or reflectance spectroscopy in the ultraviolet-visible spectral region. Optistat systems are available with a wide range of window materials, including Spectrosil B/WF for UV/Vis wavelengths



Fluorescence Spectroscopy

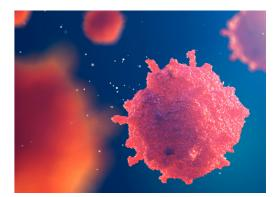
Fluorescence spectroscopy, analyses fluorescence from a sample, and is a popular application for the Optistat DN/CF range. With the fast sample change in the sample-in-exchange gas cryostats, they can be used in physics, biochemical, medical, and chemical research fields for analysing organic compounds. Many companies also offer compartment adaptors for their spectrometers to interface with the Optistat range of cryostats.

Introduction | Applications | Specifications & Orders | Sample Holders | Controller | Windows



Photoreflectance

Photoreflectance (PR) is a very sensitive optical probe method on the electronic structure of semiconductors, especially for the bandedge structure and discrete level in the band gap. Through a modulated laser pump, the reflectance signal of the sample responds sharply at critical points around the band edge and in the band gap. An Optistat cryostat provides a wider temperature range allowing for the extraction of more supplementary information such as ionisation energy.



Introduction | Applications | Specifications & Orders | Sample Holders | Controller | Windows

Optistat DN

Easy to use Nitrogen Bath Cryostats

This nitrogen cryostat is ideal for experiments which require 77.2 K base temperature with a small footprint, simple operation and excellent optical access to your samples.

Features	Benefits
Superb temperature control	 Wide temperature range: from 77.2 K to 500 K.¹ Economical use of cryogens with long hold times at 77 K >15 hrs. Full PID control allowing for accurate target temperatures, defined ramp rates and elimination of overshoot.
Superb optical access	 Superb optical access (f/1) for measurements requiring light collection. Optimised clear beam throughput (15/35 mm diameter aperture for X and V configurations respectively) allows a large illumination area for measurements involving the detection of low intensity light.
Compact	 Compact size allowing easy integration into commercial spectrometers.
Great connectivity	 Electrical measurements via 10-pin electrical feed wire to heat exchanger.
Versatile	 Wide range of sample holders and sample rods, including fixed, simple and precise height and rotate adjust.

Specifications	DN-X	DN-V
Sample environment	Exchange gas	Vacuum
Temperature range	77.2 - 500 K ^{•1}	77.2 - 500 K
Temperature stability (period)	+/-0.1 K (measur	red over 10 mins)
Maximum sample space	20 mm diameter	20 mm diameter
Sample holder dimensions	19 mm wide x 30 mm long	20 mm wide x 50 mm long
Cool down from ambient to 77.2 K	20 r	nins
Liquid Nitrogen capacity	1.2	2 L
Hold time at 77 K	>15	hrs

Creating the Optimum Product for you



Build your Cryostat

Select from the following options to build your specific product order code. Example code shown.

OS-DN-X3-0-100



* X mod

Sc

Fast-track Configurations OS-DN-X3-0-100

4 x Spectrosil WF windows fitted radially

Step 2.		
Add standa	rd controller, please see <mark>pa</mark>	i <mark>ge 14</mark> for addit
	Desc	ription
Mercury	iTC Controller (Base unit). Ir	nc. 1 x sensor/h
Steps 3 &	4	

Accessories

A full range of accessories suitable for your cryostat are available on page 12.

Window Options

Every cryostat is supplied with 4 x Spectrosil WF windows, fitted radially, and 1 x blank fitted axially. All windows are user changeable. A selection of window materials with varied transmission properties are available. Please see the Windows information on <u>page 16</u>.

OS-DN- 111- 1111		
Cryogen	Code	
Liquid Nitrogen	DN	
ample Environment (Max temp)	Code	
Sample in exchange gas (300 K)	Х3	
Sample in exchange gas (500 K)	X5	
Sample in Vacuum (500 K)	V5	
Transfer Line	Code	
NA	0	
Wiring	Code	
10 DC wires (10 pin)	100	
10 DC wires + 2 Coax cables*	102	
2 Coax cables ⁺	002	
dels only [‡] V models only		
OS-DN-V5- <mark>0-100</mark>		

4 x Spectrosil WF windows fitted radially

ditional controller options.

Order Code

/heater PID control loop

MERC-ITC-000

Optistat CF

Compact and Efficient Continuous-Flow Helium Cryostats

With the lowest helium consumption on the market, Optistat CF is ideal for a wide temperature range while providing excellent optical access to your samples.

Features	Benefits
Superb temperature control	 Wide temperature range: from 2.2 K to 500 K.¹ Offering the most efficient use of helium with 0.45 L/hr for the CF-V and 0.55 L/hr for the CF-X, lowering the overall cost of ownership. Full PID control allowing for accurate target temperatures, defined ramp rates and elimination of overshoot.
Superb optical & sample access	 Superb optical access (f/0.9-f/1.0) for measurements requiring light collection in sensitive samples, with less laser power. Optimised clear beam throughput allows a large illumination area for measurements involving the detection of low intensity light. Quick sample change in less than 5 minutes via top-loading sample probe (CF-X).
Compact	 Compact size allowing easy integration into commercial spectrometers.
Great connectivity	 Electrical measurements via 10-pin electrical feedthroughs and optional miniature coax cables to the pins above the sample position.

Specifications	Optistat CF-X 'pull' mode	Optistat CF-X 'push' mode	OptistatCF CF-V 'pull' mode	OptistatCF CF-V 'push' mode
Sample environment	Exchar	nge gas	Vac	uum
Temperature Range	2.3-500 K	4.2-500 K	2.3-500 K	4.2-500 K
Temperature stability (period)	+/-0.1 K (measure		red over 10 mins)	
Maximum sample space	20 mm (diameter	30 mm wide	x 58 mm long
Sample holder dimensions	19 mm wide x 30 mm long		20 mm wide	x 50 mm long
Cool down from ambient to 4.2 K	25 min		10	min
Sample change time	<5	min	60	min

Creating the Optimum Product for you

Step 2	1.
--------	----

Build

OS



Build your Cryostat	OS-HE- []- []]] -	
Select from the following options to build your specific product order code.	Cryogen	Code
Example code shown.	Helium	HE
OS-HE-X3- <mark>612-100 - L</mark> V	Sample Environment (Max temp)	Code
	Sample in exchange gas (300 K)	Х3
	Sample in exchange gas (500 K)	X5
	Sample in Vacuum (500 K)	V5
	Transfer Line	Code
	LLT600 90° 1.2 m flex – Manual	612
	LLT650 90° 1.2 m flex – Automated	652
(9)	LLT700 180° 1.2 m flex – Manual	712
	LLT750 180° 1.2 m flex – Automated	752
	Wiring	Code
	10 DC wires (10 pin)	100
Fast-track configurations	10 DC wires + 2 Coax cables	102
OS-HE-X3-612-100-	10 DC wires + 4 Coax cables*	104
4 x Spectrosil WF windows fitted radially	Pump Voltage	Code
OS-HE-V5-712-100 -	High voltage – 220/240 V 50 Hz	HV
4 x Spectrosil WF windows fitted radially	Low voltage – 110/120 V 60 Hz	LV
	*V5 (CF-V) only	

Step 2.

Add standard controller, please see page 14 for additional controller options.

Description

Mercury iTC Controller (Base unit). Inc. 1 x sensor/heater PID control loop

Steps 3 & 4

Accessories

A full range of accessories suitable for your cryostat are available on page 12.

Window Options

Every cryostat is supplied with 4 x Spectrosil WF windows, fitted radially, and 1 x blank fitted axially. All windows are user changeable. A selection of window materials with varied transmission properties are available. Please see the Windows information on page 16.

Introduction | Applications | Specifications & Orders | Sample Holders | Controller | Windows

Order Code

MERC-ITC-000

Introduction | Applications | Specifications & Orders | Sample Holders | Controller | Windows

Optistat Dry

Shining a new Light on Optical Spectroscopy

Optistat Dry – 3 K Cryofree® cryostat, for a wide range of spectroscopy applications. Ideally suited for UV/VIS, Raman, FTIR, Fluorescence, Photoluminescence, Micro-PL, Terahertz, Microscopy and Electroluminescence.

Features	Benefits
Superb temperature control	 ✓ Wide sample temperature range from < 3 K to 300 K. ✓ Low vibration when used in conjunction with the supplied stand, typically less than 10 µm RMS.
Superb optical access	 Optimised optical access with f/1 in radial directions allows a large illumination area for measurements involving the detection of low intensity light. Large sample space enables studies of samples with a wide range of different geometries and sizes. Adjustable system height to align with experimental optics. No need to realign the optics after each sample change.
Versatile	 Water and air-cooled compressors available.² Compatible with all optical benches: the optional support stand has feet matching both imperial and metric fixings.
Simple to use	 No liquid cryogen required. Easy sample loading via load port (BLV) or sample tube (TLEX). Quick and easy to change windows in your laboratory to suit different wavelengths. Easy electrical connections to your samples. Upgradeable, flexible wiring options.

Specifications	Dry-TLEX	Dry-BLV
Sample environment	Exchange gas	Vacuum
Temperature range	< 4 - 300 K• ³	< 3 – 300 K• ³
Temperature stability (period)	+/-0.1 K (measured over 10 mins)	
Maximum sample space	20 mm diameter	40 mm dia x 50 mm tall
Cold head cooling power	0.2 W at 4. 0.16 W at 4	
Cool down from ambient to 4.2 K	6 hrs	2.5 hrs (200) 3.0 hrs (12P)
Sample change time	5 mins (45 mins to base T)	4-5 hrs
Vibration	<10 µm RI	MS typical

Creating the Optimum Product for you

.		
Step 1.		
Build your Cryostat	OS - DRY-]
Select from the following options to build your specific product order code.	Cryogen	Code
Example code shown.	Dry - Cryofree	DRY
OS-DRY-X3-AC-240-CN	Sample Environment (Max temp)	Code
	TLEX-Top Loading in EXchange gas (300 K)	X3
	BLV – Bottom Loading in Vacuum (300 K)	V3
	Compressor	Code
1 A.D.	Water cooled	WC
2 	Air cooled	AC
	Wiring	Code
	24 DC wires (24 pin Fischer)*	240
2.5	20 DC wires (D-connector)**	200
	12 DC wires (PCB style puck)**	12P
	Voltage	Code
	240 V, 50 Hz (UK/EU)	UK
	208 V, 60 Hz (US)	US
	200 V, 50 Hz (CN)	CN
	*X models only (standard), **V models only	

Step 2.

The Optistat Dry product is supplied with a fully configured MercuryiTC temperature controller as part of the cryostat package. This is configured to monitor cryo-cooler stages and monitor/control temperature at the heat exchanger (BLV) or heat exchanger and sample rod (TLEX). No additional configuration codes are required.

Steps 3 & 4

Accessories

A full range of accessories suitable for your cryostat are available on page 12.

Window Options

Every cryostat is supplied with 4 x Spectrosil WF windows, fitted radially, and 1 x blank fitted axially. All windows are user changeable. A selection of window materials with varied transmission properties are available. Please see the Windows information on page 16.

Sample Holders &

Accessories	Optistat						
	DN		(CF	Dry		
Sample Holders - Description	DN-X	DN-V	CF-X	CF-V	TLEX	BLV	
Sample rod	٠	0	•	0	•	0	
Reflection sample holder	٠	٠	•	•	•	• (200)	
Transmission sample holder (with aperture)	٠	•	•	•	٠	• (200)	
Cuvette holder for sample rod	٠	\otimes	0	0	0	0	
Height adjust and rotate sample rod	0	0	0	0	0	\otimes	
Precision height adjust and rotate sample rod	0	\otimes	0	0	0	\otimes	
Vacuum 45° reflection sample holder	\otimes	\otimes	\otimes	0	0	O (200)	
Vacuum 90° reflection sample holder	0	0	\otimes	0	0	O (200)	
Cu blade with 12 sprung pins	\otimes	\otimes	\otimes	0	0	• (12P)	
Reflection sample puck	\otimes	\otimes	\otimes	0	0	• (12P)	
Transmission sample puck	\otimes	\otimes	\otimes	0	0	• (12P)	
Fused silica cuvette	0	0	0	0	0	\otimes	
Accessories - Description							
Turbo station (turbo pump)	0	0	0	0	0	0	
40 m ³ rotary pump (all He options)	0	0	0	0	0	0	
Nitrogen sidearm (nsa)	0	0	0	0	0	0	
Rectangular tail	0	0	0	0	0	0	

• Provided as standard, \bigcirc Optional order, \oslash Not available

Introduction | Applications | Specifications & Orders | Sample Holders | Controller | Windows

Controller Options

Our systems are supplied with a MercuryiTC temperature controller with one sensor/heater PID loop as standard. Additional options are available to order.

Features

- Supports all standard cryogenic sensors (ruthenium oxide, cernox, silicon diodes, platinum, thermocouple and RhFe).
- ✓ Heater output up to 80 W per channel.
- Configurable constant voltage or constant current excitation.



Expandable

Customisation is possible through the addition of plug and play expansion cards. The controller features 9 expansion slots (8 multi-function slots and a dedicated GPIB slot) which can be used to extend its capability

Expansion cards include additional temperature sensor inputs and heater outputs, pressure transducer inputs, stepper motor drive allowing gas flow regulation and efficient use of liquid helium in flow cryostats and cryogen level metering of both helium and nitrogen.

System control

The intuitive touch screen user interface facilitates easy monitoring, control and configuration of your experimental system.

- Easy connection to your Mercury instrument via multiple remote interfaces: Ethernet, GPIB, serial or USB.
- Easy integration within your data acquisition programs and direct and remote control of the cryogenic and superconducting magnet system.
- Consistent rear panel connections for easy system upgrades.



Ordering

Order Code
MERC-ITC-000
MERC-ITC-00G
MERC-ITC-00H
MERC-ITC-00S
MERC-ITC-OGS
MERC-ITC-OHG
MERC-ITC-OHS
MERC-ITC-HGS

Power Supply Requirements

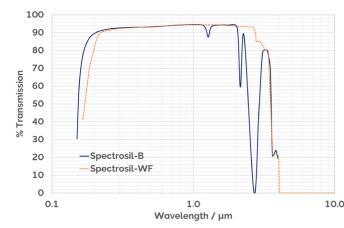
	Mercury Tempe	rature Controller iTC power s	upply				
Mains supply voltage		100 to 240 VAC					
Mains supply frequency		50 to 60 Hz					
Maximum supply power		650 W					
Maximum supply power		+/- 10% of nominal voltage					
	Gas Flow Pump H	Ielium and Nitrogen Flow Cry	ostats:				
Mains supply voltage		120 to 240 VAC					
Mains supply frequency		50 to 60 Hz					
Max power consumption		370 W					
	Compr	essors (Optistat Dry only)					
Туре	Frequency	1-phase electrical power	Power required				
Air cooled	50 Hz	200 V ~ (±5%) 220 V ~ (±5%) 230 / 240 V ~ (±5%)	3.0 kW 15.5 A full load at ~200 V. 60 A starting current. 73 A locked-rotor current.				
	60 Hz	220 / 240 V ~ (±10%)	3.4 kW 16.0 A full load at ~220 V. 60 A starting current. 73 A locked-rotor current.				
Water cooled	50 Hz	200 V ~ (±5%) 220 V ~ (±5%) 230 / 240 V ~ (±5%)	2.6 kW 13.0 A full load at ~200 V. 58 A starting current. 68 A locked-rotor current.				
	60 Hz	208 / 240 V ~ (±5%)	3.0 kW 15.5 A full load at ~200 V. 58 A starting current. 68 A locked-rotor current.				

Introduction | Applications | Specifications & Orders | Sample Holders | Controller | Windows

Windows

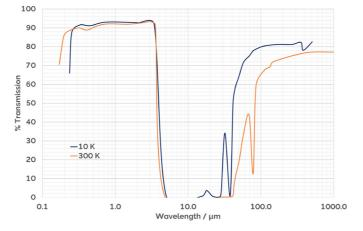
Spectrosil B & WF

Spectrosil B is a synthetic vitreous silica. The material itself is not birefringent and standard strain-relieved low temperature window mounts ensure that Spectrosil B windows do not affect polarised light. It is an excellent material for filtering out the near-mid IR room temperature thermal radiation, resulting in a low thermal load on the cryostat. Spectrosil WF is a water free synthetic vitreous silica, its transmission range extends further into the IR. Data is for a 2 mm thick window.



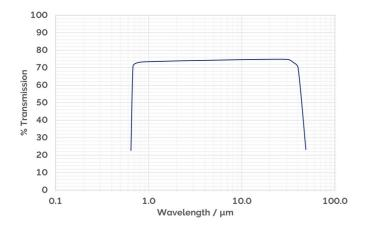
Crystalline Quartz

Crystalline quartz is a window for the visible and near IR. It exhibits a strong temperature dependence in the far IR. At temperatures below 80 K the transmission is greater than 70% for wavelengths above 80 µm. This material may be used as a cold inner window for far IR applications. Crystalline quartz is birefringent and is available cut with the z-axis normal to the window to reduce polarisation effects. The transmission data is for a 2 mm thick window.



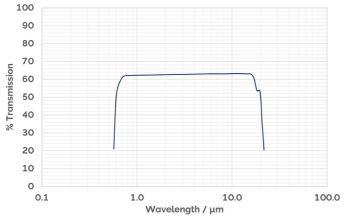
KRS-5

KRS-5 (Thallium Bromide-Thallium Iodide) is a useful window for the mid IR. The complex nature of the cold window mount and the necessity to make it vacuum tight results in the clear access diameter being reduced by 2 mm when compared with other materials. The material is toxic and should be handled with care.



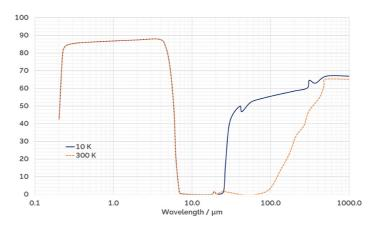
Zinc Selenide

Zinc selenide is a reliable cryogenic window for the mid IR. Care should be taken with handling as it is toxic and scratches easily. The transmission data is for a 2 mm thick window.



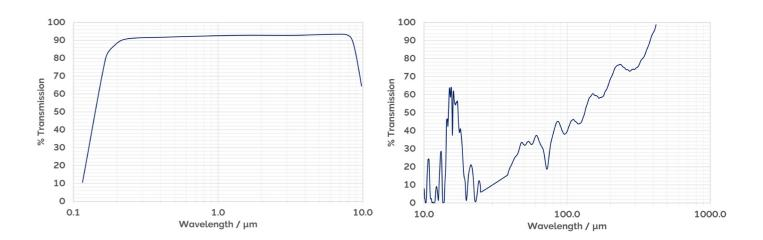
Sapphire

Sapphire is an alternative window for visible and near IR applications. It is the only window which may be used at high temperatures (up to 500 K). At temperatures below 80 K the transmission of sapphire increases in the extreme IR region. This effect allows sapphire to be used as a cold inner window for IR measurements. Sapphire is birefringent. The transmission data is for a 2 mm thick window.



Calcium Fluoride

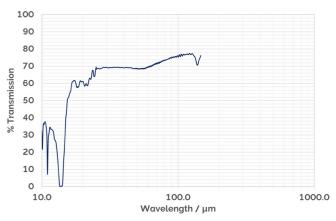
Calcium fluoride may be used in the near and mid IR. It cannot Mylar™ is a polyester film. Standard windows are 125 µm be used as a cold inner window due to its mechanical and thick and may be used as a cryogenic window in the extreme thermal properties. The transmission data is for a 2 mm thick IR. Mylar is porous to helium gas above 100 K. window.



Introduction | Applications | Specifications & Orders | Sample Holders | Controller | Windows

Polythene

Polythene is a polymer which may be used in the extreme IR. The material is porous to helium gas above 100 K. The transmission data is for a 1 mm thick window.



Mylar™

Windows

	Optistat					
	DN		CF		Dry	
Description	DN-X Outer/Inner	DN-V Outer	CF-X Outer/Middle/ Inner	CF-V Outer/Middle	TLEX Outer/Middle/ Inner	BLV Outer
Spectrosil WF	●/●	•	●/●/●	●/●	●/●/●	٠
Spectrosil B	0/0	0	0/0/0	0/0	0/0/0	0
Sapphire	0/0	0	0/0/0	0/0	0/0/0	0
High temperature sapphire window with Cu gasket (external) and Spectrosil B (internal)	0/0	NA	0/0/0	NA	NA	NA
Crystalline quartz	0/0	0	0/0/0	0/0	0/0/0	0
Calcium fluoride	0/0	0	0/0/0	0/0	0/0/0	0
KRS-5	0/0	0	0/0/0	0/0	0/0/0	0
Zinc selenide	0/0	0	0/0/0	0/0	0/0/0	0
Polythene	0/0	0	0/0/0	0/0	0/0/0	0
Blanks	0/0	0	0/0/0	0/0	0/0/0	0

$\bullet~$ Provided as standard, $\, \odot ~$ Optional order, $\, \otimes ~$ Not available

Mylar & Aluminised Mylar , Diamond, Beryllium and other windows are available through our Customer Special Request process, Please ask your Andor sales representative for information.

---18

Introduction | Applications | Specifications & Orders | Sample Holders | Controller | Windows

19

OXFORD ANDOR

Order Today

Need more information? At Andor we are committed to finding the correct solution for you. With a dedicated team of technical advisors, we are able to offer you one-to-one guidance and technical support on all Andor products. For a full listing of our local sales offices, please see: andor.com/contact

Our regional headquarters are:

Europe

Belfast, Northern Ireland Phone +44 (28) 9023 7126 Fax +44 (28) 9031 0792

North America

Concord, MA, USA Phone +1 (860) 290 9211 Fax +1 (860) 290 9566

Japan

Tokyo Phone +81 (3) 6732 8968 Fax +81 (3) 6732 8939

China

Beijing Phone +86 (10) 5884 7900 Fax +86 (10) 5884 7901

Footnotes: Specifications are subject to change without notice

- 1. Requires HT windows for 500 K operation.
- 2. For water cooled compressors a suitable supply of coolant liquid is required as outlined in the user guide. For air cooled compressors please refer to suitable environmental requirements available in the user guide.
- 3. With blanks fitted, 6.5 K with full window set.

OPTSS 0522 R2