

iKon-XL 231


Very Large Area Astronomy CCD

Key Specifications

- √ 16.8 Megapixel sensor (CCD231-84)
- ✓ -100°C TE cooled (ColdSpaceTM)
- √ 2.1 e- read noise
- ✓ 350,000 e- well depth
- ✓ Standard silicon or deep depletion
- ✓ No liquid nitrogen or cryo-cooler
- ✓ 16-bit and 18-bit Digitisation

Key Applications

- ✓ Large sky surveys
- Exoplanet studies
- ✓ Asteroid observations
- ✓ Photometry
- ✓ Astro-spectroscopy
- √ X-ray astronomy
- ✓ Variable stars



Introducing iKon-XL 231


Extreme performance, no hassle...

Andor's iKon-XL is a TE-cooled, very large area CCD camera platform, accommodating large field of view sensors that are ideally suited to long exposure astronomy applications. Patent-pending ColdSpace™ technology thermoelectrically cools a back-illuminated 16.8 Megapixel sensor (Teledyne e2v) down to -100°C, avoiding the requirement for liquid nitrogen or unreliable cryo coolers. Extended Dynamic Range technology is complemented by up to 18-bit digitization. Flexible connectivity is standard through either USB 3.0 or a long distance direct fibre optic interface. iKon-XL is a high quality, robust and 'hassle-free' detector solution, designed to operate with low maintenance and exceptional longevity, perfect for remote observing sites.

The iKon-XL 231 model uses the Teledyne e2v CCD231-84 'astro' back-illuminated sensor, offering a very large 61.4 x 61.7 mm² imaging area from a 4096 x 4108 array format and 15 µm pixel size. Available with a range of sensor QE coatings, in both standard and deep depletion formats (the latter for extended NIR coverage), the model delivers offers the absolute best CCD performance available, offering exceptionally low read noise of 2.1 e-and a very large well depth of 350,000 e-. The iKon-XL 231 can be considered the ultimate camera for challenging Astronomy observations, including exoplanet discovery, large sky surveys, photometry, astro-spectroscopy (Echelle) and debris tracking.

Low Maintenance Advantage

- ✓ NO liquid nitrogen (LN₂) LN₂ cooled cameras require ready access to LN₂ supply and routine top up of LN₂ levels in order to hold temperature, as well as carrying an additional safety concern. Many observatories are in remote locations and in some cases unmanned, making LN₂ at best impractical, at worst impossible.
- ✓ NO cryo cooler as many are already painfully aware, cryo coolers are cumbersome and notoriously unreliable. iKon-XL can reach typical cryo-cooled temperatures using only TE cooling and water supply.
- ✓ No vacuum re-pumping the iKon-XL sensor enclosure design is based on Andor's proven, proprietary UltraVac[™] process, which carries a Mean Time Between Failure (MTBF) value of > 100 years! Where other very large area CCD cameras require routine re-pumping, expect the iKon-XL to hold firm!
- Field replaceable shutter No shutter is designed or specified for infinite usage! When it finally fails in a remote observing location, the shutter mounting of the iKon-XL has been purposefully designed such that the shutter can be easily replaced by the user on site.



Extended Dynamic Range Technology

CCD cameras always require software selection of amplifier gain to optimize either for low noise (weak signal) OR max well depth (bright signal). **Not both...**

...until now. iKon-XL utilizes proprietary Andor CCD know-how to offer low read noise AND large well depth in one image, with only one gain setting.

Features and Benefits

Feature	Benefit
Thermoelectric Cooling to -100°C (Liquid/Water)	Patent-pending ColdSpace [™] very large area TE cooling technology avoids need for liquid nitrogen or unreliable cryo coolers. Minimization of dark current to below the zodiacal background.
61.4 x 61.7 mm sensor	Very large field of view from 16.8 Megapixel, 15 μm pixel pitch sensor.
Extended Dynamic Range (18-bit)	Unique method to achieve lowest noise and large well depth within one scan. Supplemented by up to 18-bit digitization.
Peak QE over 95% (deep depletion NIR- enhanced options available)•1	High photon collection efficiency for maximizing SNR. Deep depletion sensor options for extended NIR sensitivity, including Fringe Suppression technology.
Lowest noise readout	Intelligent low-noise electronics, combined with the 'astro' CCD231-84 sensor, deliver the lowest CCD noise available.
350,000 e ⁻ well depth	Extremely high well depth for linear quantification of relatively bright signals.
Ultravac™•²	Critical for sustained vacuum integrity and to maintain unequalled cooling and QE performance, year after year (5 year vacuum warranty).
'Deep Cooled' and 'Flexi' versions	'Deep Cooled' for -100°C water/liquid (no air cooling). 'Flexi' for combined -80°C water/liquid or -60°C air cooled.
Fibre-optic or USB 3.0 interface flexibility	Built-in robust plug and play interface options as standard. Fibre optic for long distance solution.
Balanced Quad-port readout	Tracking stability to ensure all readout circuits experience same temperature and operating conditions.
Multiple readout speeds, up to 3 MHz	Slower readout for lowest noise, faster speeds for more rapid readout and focusing.
Field replaceable shutter	No shutter is designed or specified for infinite usage! When it finally fails in a remote observing location, it can be easily replaced on site.
IRIG-B GPS timestamp	Image GPS timestamp with 10 ms resolution for network integration.
Fully Enclosed Casing (Deep Cooled model)	Reduced thermal bloom; minimal effect on nearby optics
Easy reference column access	Easy and flexible software access to dark (shielded) reference columns
Windows, Linux & Labview	Andor's user-friendly SDK supports both Windows and Linux OS. LabView VI package available.
ASTRO.control compatibility	Redlogix ASTRO.control is a dedicated platform for control of astronomical telescopes and instrumentation <u>andor.oxinst.com/astrocontrol</u>

Sensor Cosmetic Specifications

Sensor Grade 1	Guaranteed Specifications	Typical Values
Column defect (black or white)	10	<3
White spots	800	<400
Total (black & white) spots	1500	<750
Traps > 200e-	15	<10

Definitions

White spots	A defect is counted as a white spot if the dark generation rate is ≥ 5 e ⁻ /pixel/s at 173 K (also equivalent to \geq 100 e ⁻ /hour at 153 K). The temperature dependence is the same for the mean dark signal
Black spots	A black spot defect is a pixel with a photo-response less than 50% of the local mean
Column defects	A column is counted as a defect if it contains at least 100 white or dark single pixel defects
Traps	A trap causes charge to be temporarily held in a pixel and these are counted as defects if the quantity of trapped charge is greater than 200 e
Defect exclusion zone	Defect measurements are excluded from the outer two rows and columns of the sensor

Sensor specifications provided by Teledyne-e2v

Technical Specifications

System Specifications •3

1		
Sensor Options	BV: Back Illuminated CCD231-84 sensor, mid-band AR coating BB: Back Illuminated CCD231-84 sensor, broadband AR coating (blue optimized) BEX2: Back Illuminated CCD (231-84) sensor and dual AR coating BEX2-DD: Back Illuminated CCD (231-84) sensor, deep depletion with fringe suppression and dual AR coating	
Pixels	4096	6 (H) x 4108 (V)
Pixel size	15 x 15 μm	
Image area	61.4 x 61.7 mm with 100% fill factor	
Minimum temperatures ⁶⁴ @ coolant temperature of 10°C @ coolant temperature of 16°C air cooled (@20°C ambient)	Deep Cooled Model -100°C -95°C N/A	Flexi Model -80°C -75°C -60°C
Blemish specification	Grade 1 sensor from supplier.	
System window type	Single AR coated UV grade fused silica window (>98% transmission)	

Advanced Performance Specifications •3

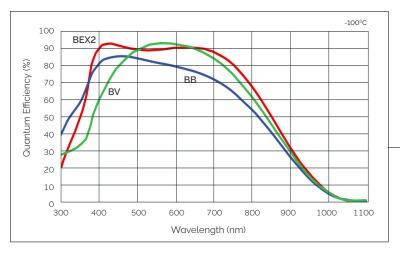
Dark Current, e ⁻ /pixel/sec e ⁻⁵ @ -60°C @ -80°C @ -100°C (Deep Cooled Model only)	0.6 0.006 0.00013			
Active area pixel well depth (typical)		350,000 e		
Pixel readout rates		0.1, 0.5, 1, 3 N	1Hz	
Read Noise (e ⁻)	100 kHz 2.1	500 kHz 3.4	1 MHz 4.6	3 MHz 9.8
Peak QE ^{●1}	>95% for BV models, >90% for BEX2 and BEX2-DD models, >87% for BB models			
Binning	User definable			
Region of Interest (windowing mode)	User definable (centred in 4-output mode)			
Linearity	Better than 99%			
Digitization	16-bit (all speeds), 18-bit (100 kHz, 500 kHz and 1 MHz)			
Output Amplifier Responsivity	High sensitivity (HS) and High Capacity (HC)			
Outputs	Quad or Single			
Timestamp	IRIG-B GPS with 10 ms resolution			

Frame Rates•6

Readout Rate	Region of Interest			
(MHz)	4096 x 4096	2048 x 2048	1024 x 1024	512 x 512
3	0.50	0.81	1.17	1.51
1	0.21	0.37	0.63	0.98
0.5	0.11	0.20	0.38	0.64
0.1	0.022	0.045	0.087	0.17

Readout Rate	Binning Mode (ROI=4096 x 4096)		
(MHz)	1 x 1	2 x 2	4 x 4
3	0.50	0.81	1.18
1	0.21	0.37	0.63
0.5	0.108	0.26	0.53
0.1	0.022	0.08	0.23

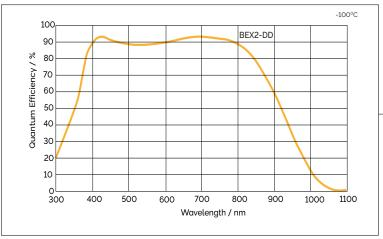
Quantum Efficiency Curves •1



A range of sensor options are available for the iKon-XL 231 that provide high photon collection efficiency for maximizing the SNR. Deep depletion (-DD) sensor options provide extended NIR sensitivity.

Standard Silicon Sensor Options

- BV: Mid-band AR coating
- BB: Broadband AR coating (blue optimized)
- BEX2: dual AR coating (sensitivity extends to both the blue and NIR wavelength regions)



Deep Depletion Sensor Option

■ BEX2-DD: deep depletion with fringe suppression and dual AR coating (sensitivity extends to both the blue and NIR wavelength regions)

Flexible Connectivity

1 USB 3.0

USB 3.0 offers a robust high speed plug and play data interface

2 TTL / Logic

Connector type: SMB, provided with SMB - BNC cable Fire (Output), External Trigger (Input), Shutter (Output)

3 I²C

Compatible with Fischer SC102A054-130 Shutter (TTL), I²C Clock, I²C Data, +5 Vdc, Ground

4 Fibre Optic

Long distance connection via LC Fibre-optic I/O connection

IRIG-B

Compatible with IRIG-B standard (GPS with 10 ms resolution)

Water Cooling

Connection to recirculator or other water/liquid cooling system

Power

Connection to Camera Control Unit (supplied) refer to power requirements on page 8

Notes: Minimum cable clearance required at rear of camera 150 mm



Creating the Optimum Product for You



Choose the sensor type option Step 1. Description Code 16.8 Megapixel CCD231-84 Back Illuminated Sensor. BV: Mid-band AR coating **EA03** 16.8 Megapixel CCD231-84 Back Illuminated Sensor EAO4 Sensor, BB: Broadband AR coating Type 16.8 Megapixel CCD231-84 Back Illuminated **FA05** Sensor. EX2 dual AR coating 16.8 Megapixel CCD231-84 Back Illuminated Sensor. BEX2-DD deep depletion with fringe **EA07** suppression and dual AR coating

Step 2.	Choose the cooling option	
-0ch	Description	Code
	Flexi Cooling model (max. cooling -80°C @ coolant temp of 10°C; -60°C max. and air cooling)	С
Cooling	Deep Cooled model (max. cooling -100°C @ coolant temp of 10°C)	D

Step 3.	Select with or without shutter		
	Description	Code	
	With Standard Shutter (0°C to +30°C)	S	
Shutter	With Extended Range Shutter (For use between -30°C and +30°C)	S-EXT	
Silatter	Without Shutter	0	

Step 4.	Select the required accessories	
	Description	Code
	Replacement 'standard' shutter unit for the iKon-XL. For use between 0°C and +30°C ambient temperatures.	XL-SH-STD
	Replacement 'extended temperature range' shutter unit for the iKon-XL. For use between -30°C and +30°C ambient temperatures.	XL-SH-EXT
	15 m camera cable with straight attachment for the CCU-500A (iKon-XL Flexi model) If this is ordered it will be provided instead of the standard 5 m cable.	XL-F-CAB-ST-15M
	15 m camera cable with straight attachment for the CCU-500B (iKon-XL Deep Cooled model) If this is ordered it will be provided instead of the standard 5 m cable.	XL-DC-CAB-ST-15M
0 0	25 m fibre optic cable, LC-LC patch lead OM2 (Standard supplied fibre is 15 m).	FIBR-25M
Accessories	100 m fibre optic cable, LC-LC patch lead OM3 (Standard supplied fibre is 15 m).	FIBR-100M
	Hard shell protective transport case for the iKon-XL Flexi model. Tailored to dimensions of the iKon-XL Flexi model for secure transport to and from observing sites.	XL-F-TRANS-CASE
	Hard shell protective transport case for the iKon-XL Deep Cooled model. Tailored to dimensions of the iKon-XL Deep Cooled model for secure transport to and from observing sites.	XL-DC-TRANS-CASE
	Please contact your local sales representative regarding other options such as different mounting types, camera window options or other customizations you may require for system integration or your specific application.	

Step 5. Select the required software

The iKon-XL requires at least one of the following software options:



Solis for Imaging A 32-bit and fully 64-bit enabled application for Windows (8.1 and 10) offering complete functionality for data acquisition and processing. AndorBasic provides macro language control of data acquisition, processing, display and export.

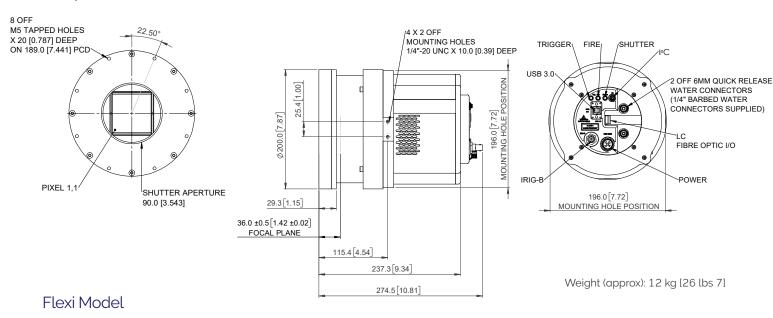
Andor SDK A software development kit that allows you to control the Andor range of cameras from your own application. Available as 32/64-bit libraries for Windows (8.1 and 10) and Linux. Compatible with C/C++, C#, Delphi, VB.NET, LabVIEW, MATLAB and Python.

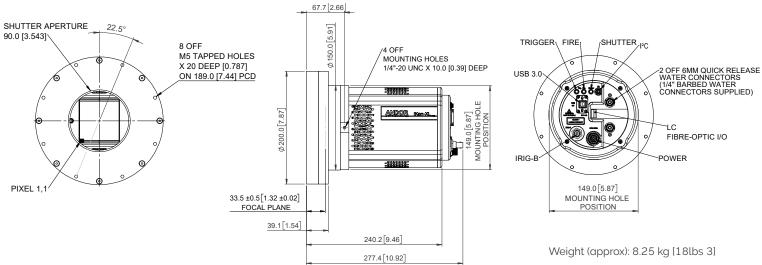
Third party software compatibility Drivers are available so that the iKon-XL can be operated through a large variety of third party imaging packages. See: andor.oxinst.com/third-party-software-matrix

Mechanical Drawings

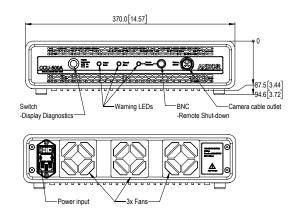
Dimensions in mm

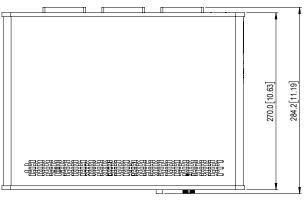
Deep Cooled Model





Camera Control Unit CCU-500 •7





Weight (approx): 6.6 kg [14 lbs 5]

Note: Product drawings of models without shutter can be found at <a href="mailto:and-order-notation-no



Order Today

Need more information? At Andor we are committed to finding the correct solution for you. With a dedicated team of technical advisors, we are able to offer you one-to-one guidance and technical support on all Andor products.

For a full listing of our local sales offices, please see: andor.oxinst.com/contact

Our regional headquarters are:

Europe

Belfast, Northern Ireland Phone +44 (28) 9023 7126 Fax +44 (28) 9031 0792

North America

Concord, MA, USA Phone +1 (860) 290 9211 Fax +1 (860) 290 9566

Japan

Tokyo Phone +81 (3) 6732 8968 Fax +81 (3) 6732 8939

China

Beijing Phone +86 (10) 5884 7900 Fax +86 (10) 5884 7901

Items shipped with your camera

- 1x Fibre Optic PCle card 1x USB 3 PCle card
- 1x iKon-XL camera control unit •7
- 1x Camera power lead (5 m)
- 3x BNC-SMA cable (2 m)
- 1x USB 3.0 cable (3 m)
- 1x Fibre Optic lead (15 m)
- 1x QuickStart Guide
- 1x Individual system perfomance booklet (Note: PC requires 1x slot for installation of a PCIe card)

Minimum Computer Requirements:

- 3.0 GHz single core or 2.4 GHz dual or quad core processor
- 2 GB RAM
- 100 MB free hard disc to install software (at least 1 GB recommended for data spooling)
- USB 3.0 High Speed host Controller capable of sustained rate of 60 MB/s
- Windows (8.1 and 10) or Linux

Footnotes

- 1. Quantum efficiency as supplied by the sensor manufacturer.
- 2. Assembled in a state-of-the-art facility, Andor's UltraVac™ vacuum process combines a permanent hermetic vacuum seal (no o-rings), with a stringent protocol and proprietary materials to minimize outgassing. Outgassing is the release of trapped gases that would otherwise degrade cooling performance and potentially cause sensor failure.
- 3. Figures are typical, unless otherwise stated.
- Specified minimum temperature with coolant assumes coolant temperature of 10°C or 16°C, measured at camera head. Note that cooling performance may be affected by distance between camera head and cooler.
- 5. Dark current measurement is averaged over the CCD area, excluding any regions with blemishes.
- 6. The frame rates shown are for a range of binning or array size combinations. All measurements are made with 102.5 µs vertical shift speed and using the quad output. It also assumes internal trigger mode of operation and minimum exposure time
- Camera Control Unit (CCU-500) supplied with brackets for 19 inch rack mounting and mounting lugs for securing to optical tables.

Operating & Storage Conditions:

- Operating Temperature: 0°C to +30°C ambient (-30°C to +30°C using extended range shutter)
- Operating Altitude: up to 6000 m
- Relative Humidity: <70% (non-condensing)
- Storage Temperature: -30°C to 50°C

Power Requirements:

- 100 240 VAC, 50/60 Hz
- Power consumption:
- Flexi models: Camera Head (inc.External Power Supply) 240 V/100 V (Typ.): 165/180 W
 Deep Cooled models: Camera Head (inc. External Power Supply) 240 V/100 V (Typ): 465/480 W



















Windows is a registered trademark of Microsoft Corporation Labview is a registered trademark of National Instruments Matlab is a registered trademark of The MathWorks Inc.